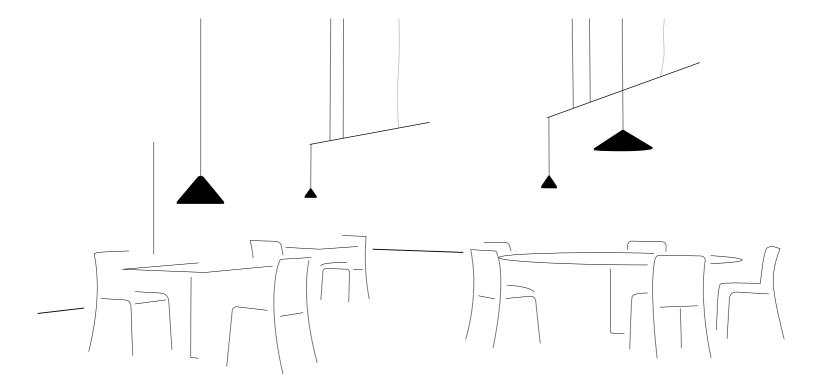
### North

Design by Arik Levy.

North pendants provide elegant and adjustable solutions to bring light where's its needed. Poised to light surfaces of any size or height, this collection can be personalized with the typology, shade and finish to fit your project and style.





152 NORTH

Triangular aluminum shades hang from adjustable carbon fibre rods in North pendant. The rod and shade are disconnected from one another via nearly invisible cables in a dynamic system of adjustable parts, directing the LED-powered light where needed. Creating a tighter angle with the shade casts a focused pool of downward light, while a wider slant traces an elegant, more open line that's subtle yet striking.

10 White (NCS S 0300-N)

11 Black (NCS S 8500-N)

24 Beige M1 (NCS S 2005-Y50R)

42 Blue M1 (NCS S 5010-B10G)

Diffuser: Methacrylate. Shade: Aluminum. Rods: Carbon Fiber. Canopy: Steel.

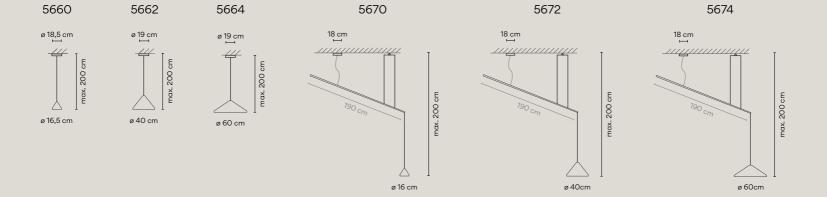
LED 2700 K. CRI>80. 116 lm/W. Dimming: 1-10V, Push.

#### Personalization options available

- LED 3000 K / 4000 K
- Dimming: DALI, Casambi
- Extra cable length

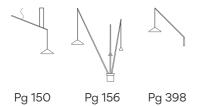
Request more information.





PENDANTS 153





# North



Design by Arik Levy.

North features a base, stem, and shade that are disconnected from one another in a dynamic system of adjustable parts. Protruding arms hold triangular shades that direct the light where needed.

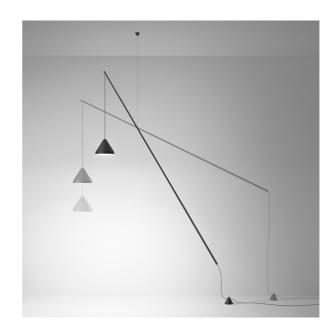





The counterweight placed on the ground guides the electrical cable and allows the stem and shade to be placed wherever required.




Push-button dimmer on the cable. Electric cable with plug.



FLOOR 159



160 NORTH



FLOOR 161



162

The North Floor Lamp is anchored to the floor by a base weighted with black stones. Protruding carbon fiber arms bear the triangular aluminum shades to direct the LED-powered light where needed. The base, stem, and shade are disconnected from one another in a dynamic system of adjustable parts. The tighter angle of the shade creates a focused pool of downward light in a desired area, while the softer slant of the carbon rod traces an elegant, more open line that's subtle yet striking.

10 White (NCS S 0300-N)

11 Black (NCS S 8500-N)

24 Beige M1 (NCS S 2005-Y50R)

42 Blue M1 (NCS S 5010-B10G)

Diffuser: Methacrylate. Shade: Aluminum. Rods: Carbon Fiber.

Base: Steel.

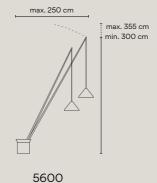
LED 2700 K. CRI>80. 116 lm/W.

Dimming: Push.

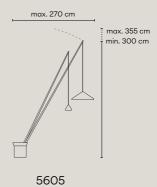
#### Personalization options available

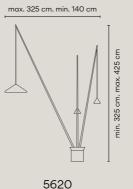
- LED 3000 K / 4000 K

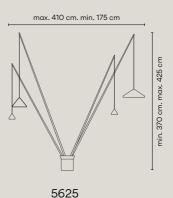
- Extra cable length (only ref. 5666) Request more information.

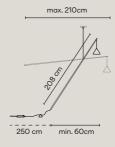


**NORTH** 



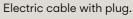







5666

Push-button dimmer on the base. Can be connected with or without plug.










Pg 150 Pg 156 Pg 398

FLOOR 163



# North

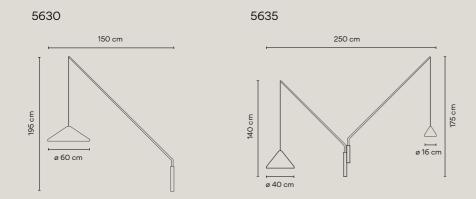


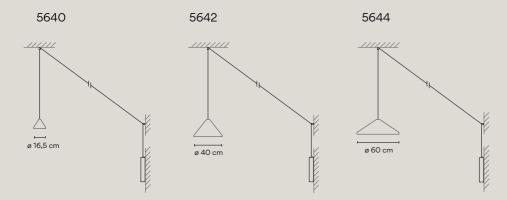
### Design by Arik Levy.

The North wall lamp is an innovative synthesis of a suspension and wall fixture. The cable, stem, and shade are disconnected from one another in a dynamic system of adjustable parts that directs the LED-powered light where needed.



400 NORTH





The North wall lamp is an innovative synthesis of a suspension and wall fixture. A triangular aluminum shade hangs from a nearly invisible cable that's attached to a slender carbon fibre stem secured to the wall. The cable, stem, and shade are disconnected from one another in a dynamic system of adjustable parts. Powered by an LED, the tighter angle of the shade creates a focused pool of downward light in a desired area, while the softer slant of the carbon rod traces an elegant, more open line that's subtle yet striking.

10 White (NCS S 0300-N)

11 Black (NCS S 8500-N)

24 Beige M1 (NCS S 2005-Y50R)

42 Blue M1 (NCS S 5010-B10G)

Diffuser: Methacrylate. Shade: Aluminum. Rods: Carbon Fiber. Wall plate: Steel.

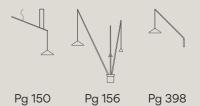
LED 2700 K. CRI>80. 116 lm/W. Dimming: Push.

Push-button on the wall plate. Can be connected with or without plug.


Ref. 5640, 5642, 5644. Length of light electric cable 10m.

#### Personalization options available

- LED 3000 K / 4000 K Request more information.



WALL 401



North combines pendant and wall application to provide elegant and adjustable solutions. Choose from different shade sizes to provide an either more focus or diffused beam of light. This collection can be personalized with the typology, shade and finish to fit your project and style.